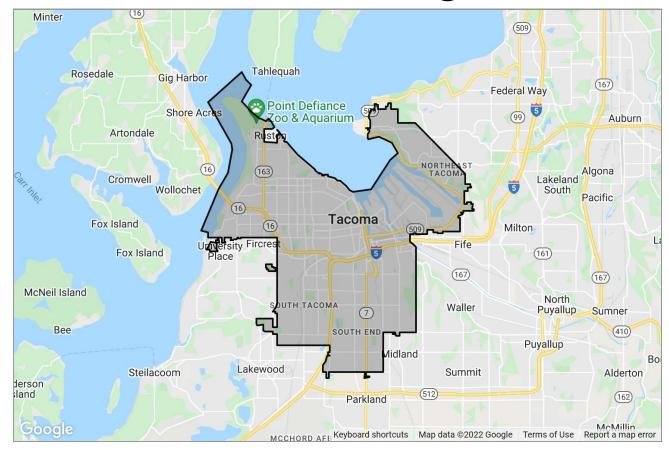


MARKET ACTIVITY REPORT

Tacoma, Washington



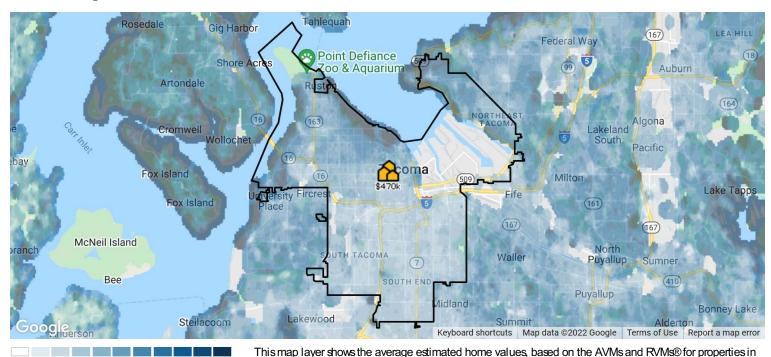
Presented by

Sean Martin





Market Snapshot: Estimated Home Values



<\$100k \$450k \$20m an area. Source(s): Public records and MLS data where licensed; updated Quarterly.

Median Est. Home Value

\$470K

Updated: 3/31/2022

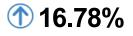
Change Over Last Month



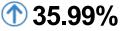
Change Over Last 3 Months



Change Over Last 12 Months



Change Over Last 24 Months

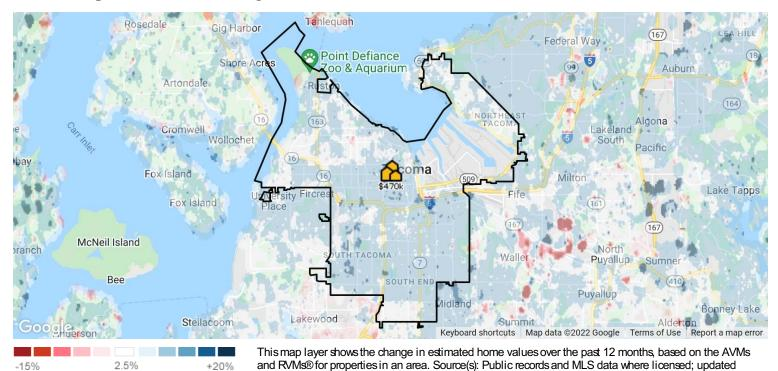


About this Data: Estimated home values are generated by a valuation model and are not formal appraisals. Valuations are based on public records and MLS data where licensed. The metrics shown here reflect **SFR and Condos** data.





Market Snapshot: 12-Month Change in Estimated Value



Median Est. Home Value

\$470K

Updated: 3/31/2022

Change Over Last 12 Months

Quarterly.



Change Over Last 24 Months



Change Over Last 36 Months



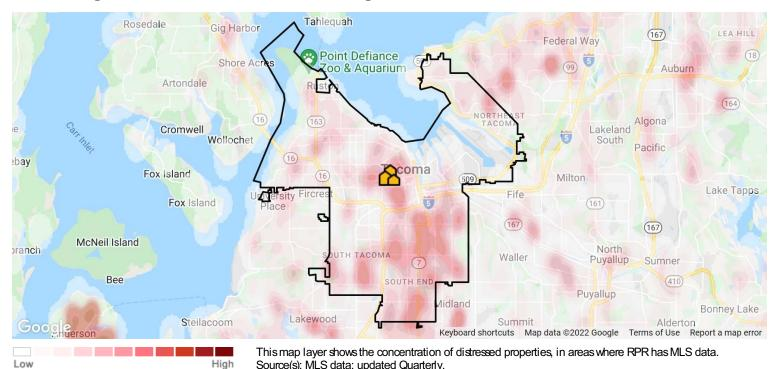
About this Data: Estimated home values are generated by a valuation model and are not formal appraisals. Valuations are based on public records and MLS data where licensed. The metrics shown here reflect **SFR and Condos** data.







Market Snapshot: Concentration of Distressed Properties



Source(s): MLS data; updated Quarterly.

Total # of **Distressed Properties** Updated: 4/4/2022

of **Pre-Foreclosures** 0

of **Foreclosures** 0

of **Foreclosed**

About this data: The metrics displayed here reflect distressed property counts (listings and public records) for **SFR and Condos** as of 4/4/2022.



Market Snapshot: Sales Price



Median Sales Price \$445K Updated: 2/28/2022 Change Over
Last Month

Last 3 Months

1.58%

Change Over

Change Over Last 12 Months

14.1%

Change Over Last 24 Months

1 39.06%

About this data: The Metrics displayed here reflect median sales price for SFR and Condos using public records data.







Market Snapshot: List Price



Median List Price **\$445K**Updated: 2/28/2022

Change Over Last Month

4.71%

Change Over Last 3 Months

4.58%

Change Over Last 12 Months

14.1%

Change Over Last 24 Months

39.06%

About this data: The Metrics displayed here reflect median list price for SFR and Condos using public records data.





Market Activity Summary Stats

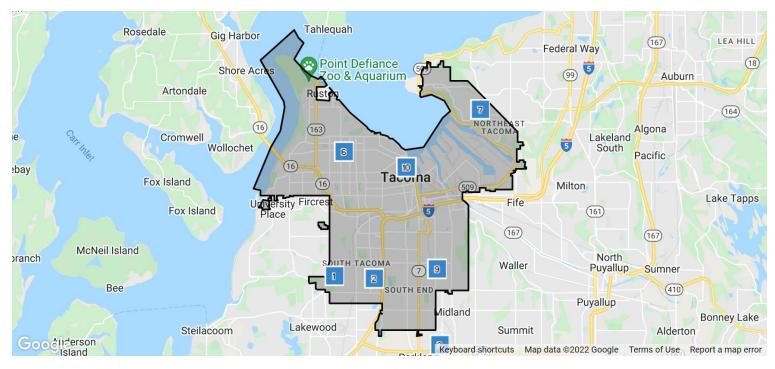


Search Criteria **Location:** Tacoma, Washington; **Date:** Changes in the Last 3 Months; **Transaction Types:** For Sale; **Change Types:** New Listings, Pending, Closed; **Property Types:** Single Family, Condo/Townhouse/Apt.; **Beds:** — No Max; **Baths:** 1 — No Max; **Maximum Properties per Change Type:** 10; **Sort Order:** Recently updated

	Closed
Number of Properties	10
Low Price / Value	–
Median Price / Value	\$577,500
High Price / Value	\$710,000
Average Price / Sq. Ft.	\$325
Median Price / Sq. Ft.	\$326
Average Days in RPR	_
Median Days in RPR	_
Total Volume	\$5,190,000







Closed: 10	Prop Type	Bed /Ba	Living Area (sq ft)	Lot Size (sq ft)	Year Built	Close Date	Close Price	Price per sq. ft.
1 Closed MLS / 4811 S 64th St –	D: – Single Family	1/1	1,116	4,871	1925	1/28/2022	\$430,000	\$348
2 Closed MLS / 6438 S Prospect St -	D: — Single Family	2/1	1,456	7,340	1924	3/18/2022	\$505,000	\$277
3 Closed MLS // 10412 10th Ave E -	D: — Condo/Townhouse/Api	t. 2/2	1,466	10,390	2013	3/8/2022	-	\$220
4 Closed MLS I 518 125th Street Ct E Google	D: – Single Family	4/3	2,038	5,445	2014	3/7/2022	\$585,000	\$273
5 Closed MLS/ 526 125th Street Ct E -	D: – Single Family	4/3	2,479	5,419	2014	3/9/2022	\$630,000	\$245





Closed: 10 (co	ont.)		Prop Type	Bed /Ba	Living Area (sq ft)	Lot Size (sq ft)	Year Built	Close Date	Close Price	Price per sq. ft.
Google	6 Closed 4219 N 19th St	MLS ID: –	Single Family	4/2	1,106	5,246	1941	3/21/2022	\$700,000	\$541
Google	7 Closed 4626 36th St NE	MLS ID: —	Single Family	3/3	1,666	5,166	1994	2/18/2022	\$575,000	\$343
Google	8 Closed 16406 45th Ave E	MLS ID: –	Single Family	4/3	2,342	7,274	2016	2/25/2022	\$580,000	\$235
Googles	9 Closed 820 E 59th St	MLS ID: –	Single Family	3/3	1,544	5,755	2013	3/2/2022	\$475,000	\$310
Google	10 Closed 406 6th Ave	MLS ID: —	Condo/Townhouse/Apr	t. 2/3	1,597	-	2005	2/9/2022	\$710,000	\$444







About RPR (Realtors Property Resource)

- Realtors Property Resource® is a wholly owned subsidiary of the National Association REALTORS®.
- RPR offers comprehensive data including a nationwide database of 164 million properties – as well as powerful analytics and dynamic reports exclusively for members of the NAR.
- RPR's focus is giving residential and commercial real estate practitioners, brokers, and MLS and Association staff the tools they need to serve their clients.
- This report has been provided to you by a member of the NAR.



About RPR's Data

RPR generates and compiles real estate and other data from a vast array of sources. The data contained in your report includes some or all of the following:

- **Listing data** from our partner MLSs and CIEs, and related calculations, like estimated value for a property or median sales price for a local market.
- **Public records data** including tax, assessment, and deed information. Foreclosure and distressed data from public records.
- Market conditions and forecasts based on listing and public records data.
- Census and employment data from the U.S. Census and the U.S. Bureau of Labor Statistics.
- Demographics and trends data from Esri. The data in commercial and economic reports includes Tapestry Segmentation, which classifies U.S. residential neighborhoods into unique market segments based on socioeconomic and demographic characteristics.
- Business data including consumer expenditures, commercial market potential, retail marketplace, SIC and NAICS business information, and banking potential data from Esri.
- School data and reviews from Niche.
- Specialty data sets such as walkability scores, traffic counts and flood zones.

Update Frequency

- Listings and public records data are updated on a continuous basis.
- Charts and statistics calculated from listing and public records data are refreshed monthly.
- Other data sets range from daily to annual updates.



Learn more

For more information about RPR, please visit RPR's public website: https://blog.narrpr.com







