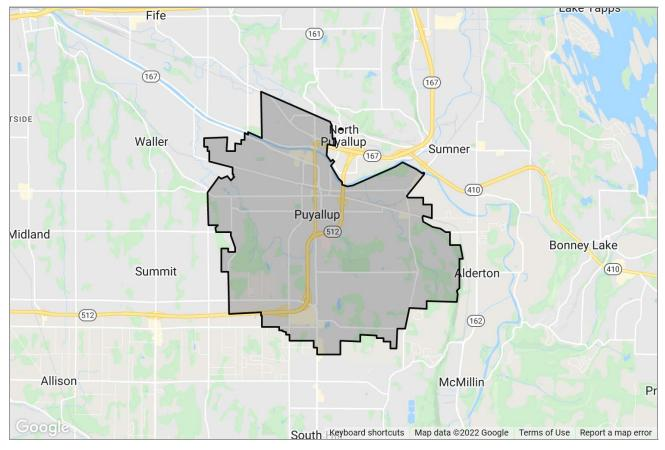


MARKET ACTIVITY REPORT

Puyallup, Washington



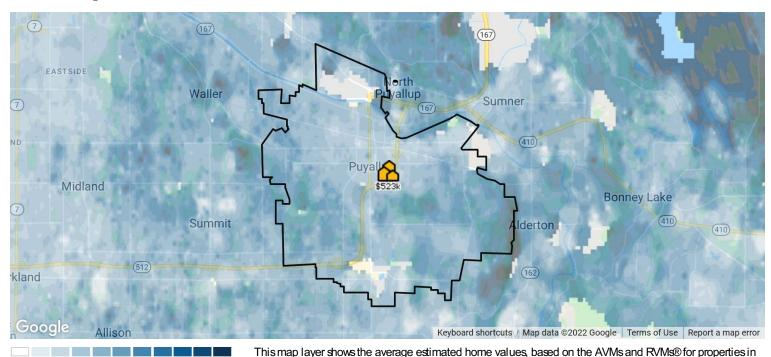
Presented by

Sean Martin





Market Snapshot: Estimated Home Values



Median Est. Home Value

\$450k

<\$100k

\$523K

Updated: 3/31/2022

Change Over Last Month

\$20m



Change Over Last 3 Months

an area. Source(s): Public records and MLS data where licensed; updated Quarterly.



Change Over Last 12 Months



Change Over Last 24 Months

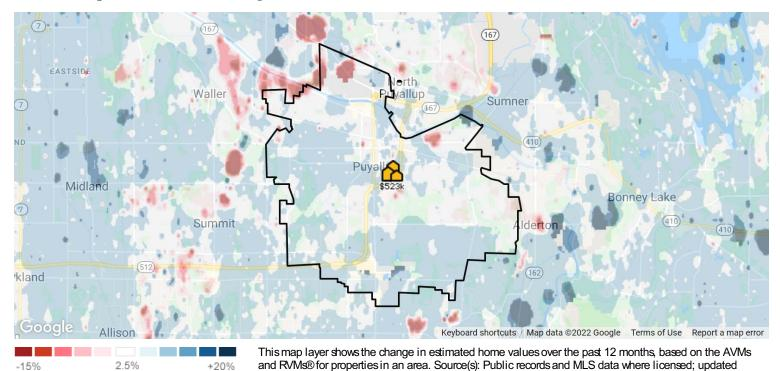


About this Data: Estimated home values are generated by a valuation model and are not formal appraisals. Valuations are based on public records and MLS data where licensed. The metrics shown here reflect **SFR and Condos** data.





Market Snapshot: 12-Month Change in Estimated Value



Median Est. Home Value

\$523K

Updated: 3/31/2022

Change Over Last 12 Months

Quarterly.



Change Over Last 24 Months



Change Over Last 36 Months

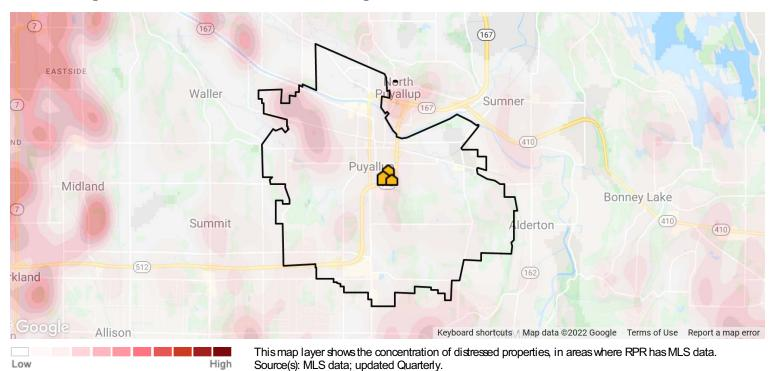


About this Data: Estimated home values are generated by a valuation model and are not formal appraisals. Valuations are based on public records and MLS data where licensed. The metrics shown here reflect **SFR and Condos** data.





Market Snapshot: Concentration of Distressed Properties



Total # of Distressed Properties

0

Updated: 4/4/2022

of Pre-Foreclosures

0

of Foreclosures

0

of Foreclosed

)

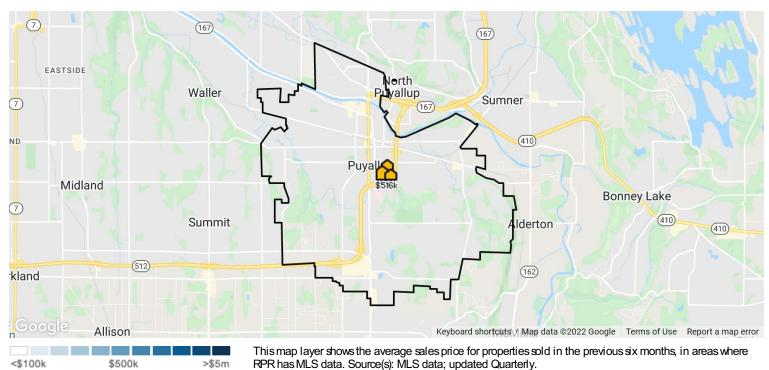
About this data: The metrics displayed here reflect distressed property counts (listings and public records) for **SFR and Condos** as of 4/4/2022.







Market Snapshot: Sales Price



\$516K
Updated: 2/28/2022

Change Over Last Month

1.71%

Change Over Last 3 Months

0.39%

Change Over Last 12 Months

15.05%

Change Over Last 24 Months

35.79%

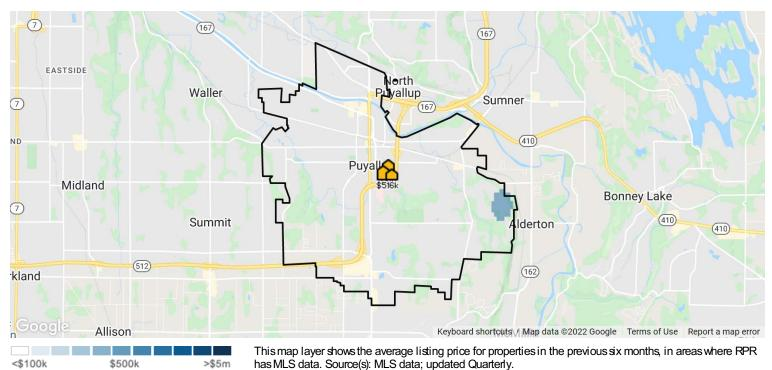
About this data: The Metrics displayed here reflect median sales price for SFR and Condos using public records data.







Market Snapshot: List Price



Median List Price \$516K Updated: 2/28/2022 Change Over Last Month

1.71%

Change Over Last 3 Months

0.39%

Change Over Last 12 Months

15.05%

Change Over Last 24 Months

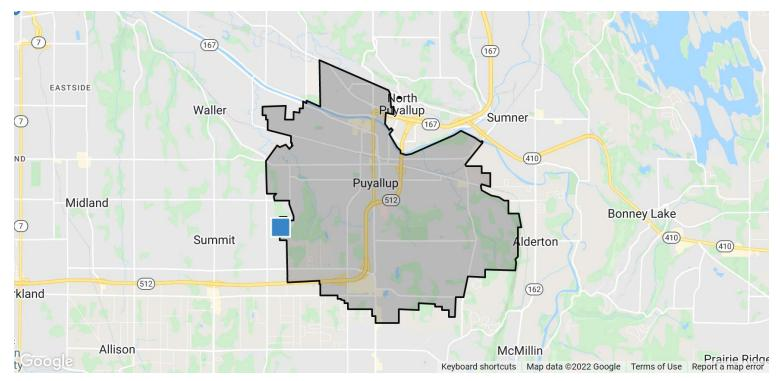
35.79%

About this data: The Metrics displayed here reflect median list price for SFR and Condos using public records data.





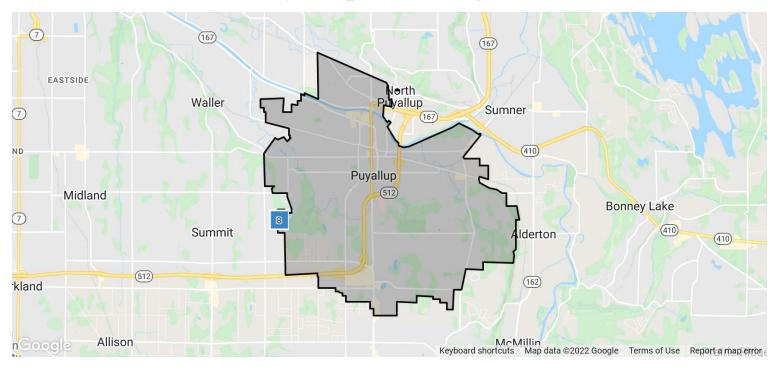
Market Activity Summary Stats



Search Criteria Location: Puyallup, Washington; Date: Changes in the Last 3 Months; Transaction Types: For Sale; Change Types: New Listings, Pending, Closed; Property Types: Single Family, Condo/Townhouse/Apt.; Beds: --No Max; Baths: 1 – No Max; Maximum Properties per Change Type: 10; Sort Order: Recently updated

	Closed
Number of Properties	10
Low Price / Value	\$417,000
Median Price / Value	\$567,500
High Price / Value	\$3,600,000
Average Price / Sq. Ft.	\$521
Median Price / Sq. Ft.	\$295
Average Days in RPR	_
Median Days in RPR	_
Total Volume	\$8,851,950





Closed: 10		Prop Type	Bed /Ba	Living Area (sq ft)	Lot Size (sq ft)	Year Built	Close Date	Close Price	Price per sq. ft.
Google	1 Closed MLS ID: – 19033 110th Avenue Ct E	Single Family	5/3	2,775	5,560	2017	1/5/2022	\$620,000	\$219
Google	2 Closed MLS ID: – 18916 111th Avenue Ct E	Single Family	4/3	1,676	5,591	2019	2/28/2022	\$520,000	\$284
Google	3 Closed MLS ID: – 19110 112th Avenue Ct E	Single Family	3/2	1,482	5,914	2019	1/28/2022	\$490,000	\$309
Google	4 Closed MLS ID: – 17325 128th Avenue Ct E	Single Family	3/3	2,294	6,000	2019	2/4/2022	\$680,000	\$309
Google	5 Closed MLS ID: – 7103 150th St E	Single Family	3/2	1,429	12,625	1967	2/1/2022	\$510,000	\$315





Closed: 10 (cont.)		- 1	Bed /Ba	Living Area (sq ft)	Lot Size (sq ft)	Year Built	Close Date	Close Price	Price per sq. ft.
Google	6 Closed MLS ID: - 8105 174th Street Ct E	Single Family	4/3	2,192	3,648	2017	2/28/2022	\$575,000	\$250
Google	7 Closed MLS ID: – 8348 174th Street Ct E	Condo/Townhouse/Apt.	2/3	1,424	1,916	2019	2/16/2022	\$417,000	\$288
Google	8 Closed MLS ID: – 2706 20th Ave SW	Single Family	4/3	3,272	8,517	2017	2/9/2022	\$879,950	\$260
Google	9 Closed MLS ID: – 14008 67th Avenue Ct E	Single Family	3/3	1,906	4,936	2018	3/16/2022	\$560,000	\$284
Google	10 Closed MLS ID: – 17800 79th Avenue Ct E	Condo/Townhouse/Apt.	3/3	1,401	7,554	2018	2/9/2022	\$3,600,000	\$275







About RPR (Realtors Property Resource)

- Realtors Property Resource® is a wholly owned subsidiary of the National Association REALTORS®.
- RPR offers comprehensive data including a nationwide database of 164 million properties – as well as powerful analytics and dynamic reports exclusively for members of the NAR.
- RPR's focus is giving residential and commercial real estate practitioners, brokers, and MLS and Association staff the tools they need to serve their clients.
- This report has been provided to you by a member of the NAR.



About RPR's Data

RPR generates and compiles real estate and other data from a vast array of sources. The data contained in your report includes some or all of the following:

- **Listing data** from our partner MLSs and CIEs, and related calculations, like estimated value for a property or median sales price for a local market.
- Public records data including tax, assessment, and deed information.
 Foreclosure and distressed data from public records.
- Market conditions and forecasts based on listing and public records data.
- Census and employment data from the U.S. Census and the U.S. Bureau of Labor Statistics.
- Demographics and trends data from Esri. The data in commercial and economic reports includes Tapestry Segmentation, which classifies U.S. residential neighborhoods into unique market segments based on socioeconomic and demographic characteristics.
- Business data including consumer expenditures, commercial market potential, retail marketplace, SIC and NAICS business information, and banking potential data from Esri.
- School data and reviews from Niche.
- Specialty data sets such as walkability scores, traffic counts and flood zones.

Update Frequency

- Listings and public records data are updated on a continuous basis.
- Charts and statistics calculated from listing and public records data are refreshed monthly.
- Other data sets range from daily to annual updates.



Learn more

For more information about RPR, please visit RPR's public website: https://blog.narrpr.com







